HOSE VALVES



ANGLE

FEMALE x MALE

FUNCTION: Used with a fire hose rack assembly or as a fire dept outlet connection.

REGULARLY FURNISHED: Cast brass valve with red handwheel. Female NPT inlet x male hose thread outlet. 300 PSI/20.6 bars.

I	VI	0	a	е	L
	41	16	:	`	

4060											.1½"/3.8 cm Size
4065											.2½"/6.4 cm Size

SPECIFY: Thread **OPTIONAL FINISHES:**

- -B Polished Brass
- -C Rough Chrome Plated
- **-D** Polished Chrome Plated

VARIATIONS:

Extended stem up to 24"/61 cm, SPECIFY: Length 1/2"/.3 cm petcock SPECIFY: Location.

Size	UL Listed	FM Appro- val	A in. cm	B in.	Closed C in. cm	Open C in. cm	D in.	E in.
1¹/₂" 3.8cm	YES	YES	2 ¹ / ₄ 5.7	3 ¹ / ₂ 8.9	6 ¹ / ₂ 16.5	7 ¹ / ₂ 19	2 ¹ / ₂ 6.4	2 5
2 ¹ / ₂ " 6.4cm	YES	YES	3 ¹ / ₂ 8.9	5 12.7	9 ¹ / ₂ 24.1	11 ¹ / ₂ 29.2	3 ¹ / ₂ 8.9	2 ³ / ₄ 6.9

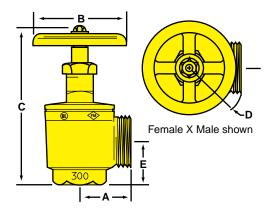
DOUBLE FEMALE

FUNCTION: Used with a fire hose rack assembly.

REGULARLY FURNISHED: Cast brass valve with red handwheel. Female NPT inlet and outlet. 300 PSI/20.6 bars.

М	^	Ы	_	ı

4070											.1½"/3.8 cm Size
4075											.2½"/6.4 cm Size





4060 & 4065



4070 & 4075

ADJUSTABLE PRESSURE RESTRICTING ANGLE VALVE FEMALE x MALE

assembly or as a fire dept outlet connection. Water pressure is controlled by adjustable flow restriction. If full flow is required, the restriction may be overridden.

REGULARLY FURNISHED: Cast brass valve with red handwheel with pressure restricting feature. Female NPT inlet \dot{x} male hose thread outlet. 175 PSI/12 bars rated. Furnished with field setting chart.

Model

4080											.1½"/3.8 cm Size
4085											.21/6 4 cm Size

SPECIFY: Thread

OPTIONAL FINISHES:

- -B Polished Brass
- -C Rough Chrome Plated
- -D Polished Chrome Plated

Size	UL Listed	FM Appro- val	A in.	B in.	Closed C in. cm	Open C in. cm	D in.	E in.
1¹/₂" 3.8cm	YES	NO	2 ¹ / ₄ 5.7	3 ¹ / ₂ 8.9	6 ¹ / ₂ 16.5	7 ¹ / ₂ 19	2 ¹ / ₂ 6.4	2 5
2 ¹ / ₂ " 6.4cm	YES	NO	3 ¹ / ₂ 8.9	5 12.7	9 ¹ / ₂ 24.1	11 ¹ / ₂ 29.2	3 ¹ / ₂ 8.9	2 ³ / ₄ 6.9

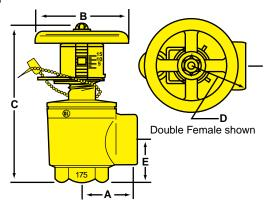
DOUBLE FEMALE


FUNCTION: Used with a fire hose rack FUNCTION: Used with a fire hose rack assembly. Water pressure is controlled by adjustable flow restriction. If full flow is required, the restriction may be overridden.

> **REGULARLY FURNISHED:** Cast brass valve with red handwheel with pressure restricting feature. Female NPT inlet and outlet. 175 PSI/12 bars rated. Furnished with field setting chart.

/loae

											.1 /2 /3.8 cm SIZE
4095											.2½"/6.4 cm Size





4080 & 4085



4090 & 4095